

Specification

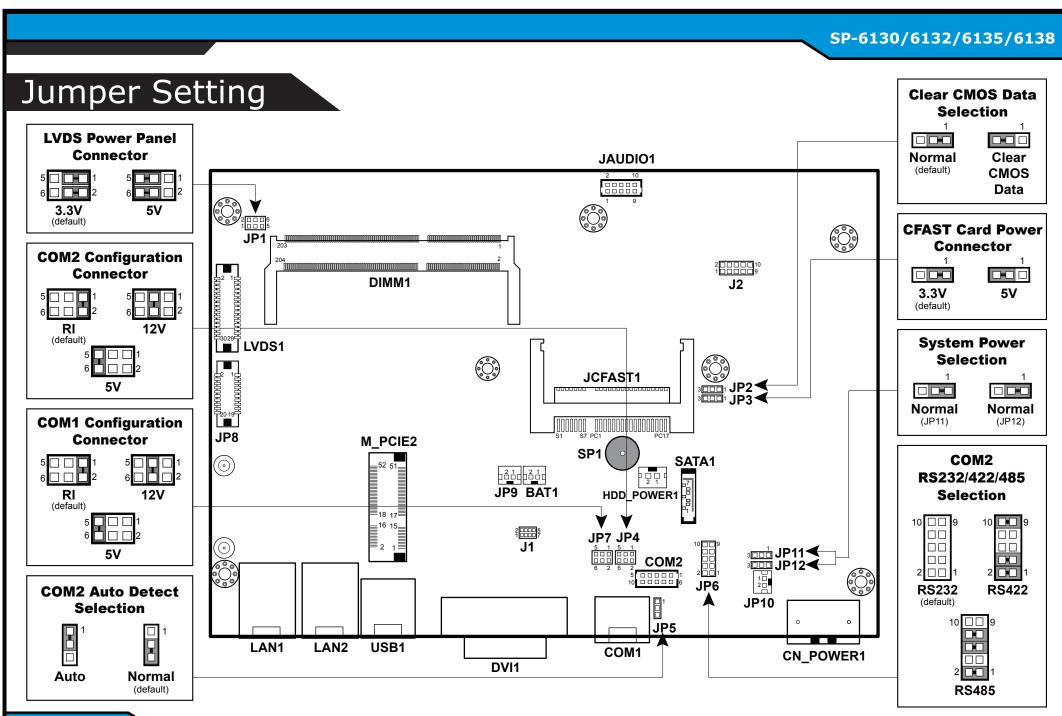
System CPU Support Intel® D2550 processor on board Intel® NM10 Chipset **OS Support** Windows 7 1 x DDR3 SO-DIMM Socket (up to 4GB) Memory Support **Drive Bay** 1 x 2.5" SATA HDD Power Requirement DC in 9~36V Front Bezel Aluminum IP65 Front panel only Wall Mount Type VESA 75 Net Weight & **SP-6130:** 3.11 kg ; 281.6 x 228.8 x 68.98 mm Dimension (WxHxD) **SP-6132:** 3.55 kg ; 324 x 253 x 71 mm **SP-6135:** 4.96 kg ; 395 x 294 x 74 mm **SP-6138:** 2.69 kg ; 252 x 184.6 x 71 mm Certificate I/O Ports

Serial Port 2 x COM ports (5V/12V/RI selectable) COM2 is RS-232/422/485 selectable. USB 2 x USB 2.0 DVI 1 x DVI 2 x LAN (10/100/1000 Mbps) LAN 1 x Line out, 1 x MIC-in Audio Expansion slot 1 x Mini-PCle slot, 1 x CFast card slot

Display

SP-6130: 10.4" SVGA or XGA LCD Panel Size & Resolution **SP-6132**: 12.1" XGA **SP-6135**: 15" XGA **SP-6138**: 8.4" SVGA Touchscreen (ELO) 5W Bezel-free Analog resistive (USB interface)


Environment Operating Temp. HDD: 0 ~ 45°C (32 ~ 113°F) CFast Card: 0 ~ 55°C (32 ~ 131°F) -20 ~ 60°C (-4 ~ 140°F) Storage Temp. 20 ~ 90% Humidity




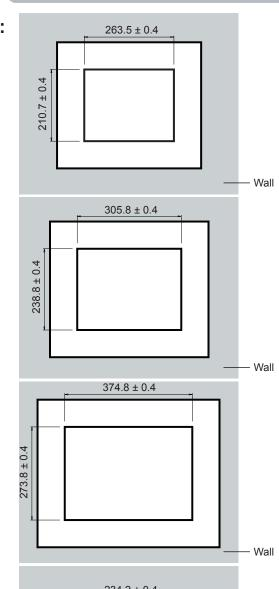


SP-6130/6132/6135/6138 10.4"/12.1"/15"/8.4" Fanless Panel PC

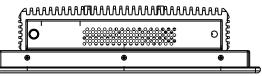
System View Wall Mount Cut-out Dimension: (Take SP-6130 for example.) 263.5 ± 0.4 (Unit: mm) **Front View Rear View SP-6130**



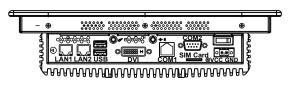




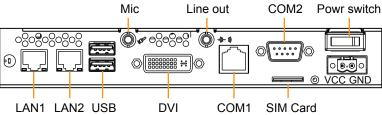
Top View



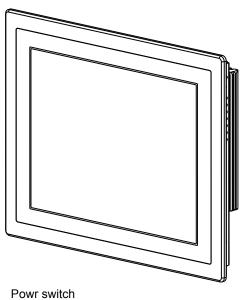
Rear View



I/O View



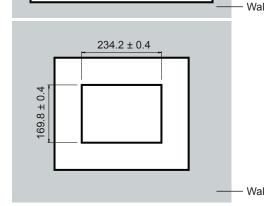
Quarter View



SP-6135

SP-6138

SP-6132



Safety Precaution

The following messages are safety reminders on protecting your system from damages and extending a long life of the system.

- 1. Check the Cable Voltage
 - The range of operating voltage should be between DC 9V and 36V. Otherwise, the system 4. Good Care could be damaged.
- 2. Environmental Conditions
 - Place the system on a sturdy & level surface. Be sure to allow enough space to have easy access around the system.
 - Avoid extremely hot or cold place to install the system.
 - Avoid exposure to sunlight for a long period of time or in a airtight space. Also, avoid the system from any heating device or using SP-6120/6122/6128 when it's been left outdoors in a cold winter day.
 - Note that the operating ambient temperature is 0~45°C for HDD & 0~55°C for CFast card.
 - Avoid moving the system rapidly from a hot place to a cold one and vice versa because condensation may come from inside of the system.
 - Place the system in strong vibrations may cause hard disk failure.
 - Do not place the system close to any radio active device in case of signal interference.

3. Handling

- Avoid putting heavy objects on top of the system.
- Do not turn the system upside down. This may cause the hard drive to mal-function.
- If water or other liquid spills into this product, unplug the power cord immediately.

- When the outside of the case is stained, remove the stain with neutral washing agent with a dry cloth.
- Never use strong agents such as benzene or thinner to clean the system.
- If heavy stains are present, moisten a cloth with diluted neutral washing agent or alcohol, and then wipe thoroughly with a dry cloth.
- If dust has been accumulated on the outside, clean with a special vacuum cleaner made for computers.

[CAUTION!] Danger of explosion if battery is incorrectly replaced. Replace only with the same or equivalent type recommended by the manufacturer. Dispose of used batteries per the manufacturer's instructions. **WARNING!** Some internal parts of the system may have high electrical voltage. Therefore we strongly recommend qualified engineers open and disassemble the system. The LCD and touch screen are easily breakable, please handle them with extra care.