X 1

POS-6920



POS-6920

Quick Reference Guide



Manual ver Q2

All Rights Reserved. Copyright 2014

POS-6920

Specifications

System

CPU Support Intel® Atom® D525 1.8G

Core logic Intel® ICH8M

Memory 1 x DDRIII SO-DIMM slot, up to 4GB

HDD 1 x 2.5" serial ATA Hard Disk

CF 1 x Compact Flash slot for CF type I/II storage

Network 1 x Giga LAN Base-T Fast Ethernet

Power Supply 72W power adaptor 1 x 2W

Speaker System Weight 9kg

Dimension (WxHxD) 368 x 327 x 238 mm

I/O Ports

USB 4 on rear I/O port, 1 on the left side of back cover

Keyboard/Mouse 1 x PS/2 port (default: Keyboard)

Serial Ports 1 x RJ45 (COM1), 2 x DB-9 (COM 2/3)

Audio 1 x Line-out

VGA 1 x DB-15 VGA Interface

1 x RJ11 port, 12/24V selectable Cash Drawer

Display

15" TFT LCD/24bit, 250nits, 1024 x 768 resolution LCD

Touch Screen True Flat Resistive

Viewing Angle 0 ~ 68 degree

Environment

Operating Temp. 0 °C ~ 35 °C -20 °C ~ 60 °C Storage Temp. Humidity 20% ~ 90%

Packing Checklist

☐ VFD (Optional)

If you discover any item below was damaged or lost, please contact your vendor.

POS-6920 X 1

X 1

72W Power Adaptor

✓ AC Power Cord X 1

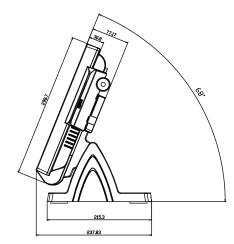
✓ Driver CD X 1

System View

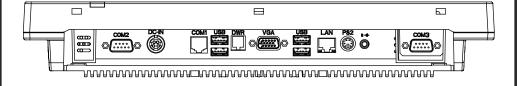
POS-6920

Front View

Side View



I/O View



Unit: mm

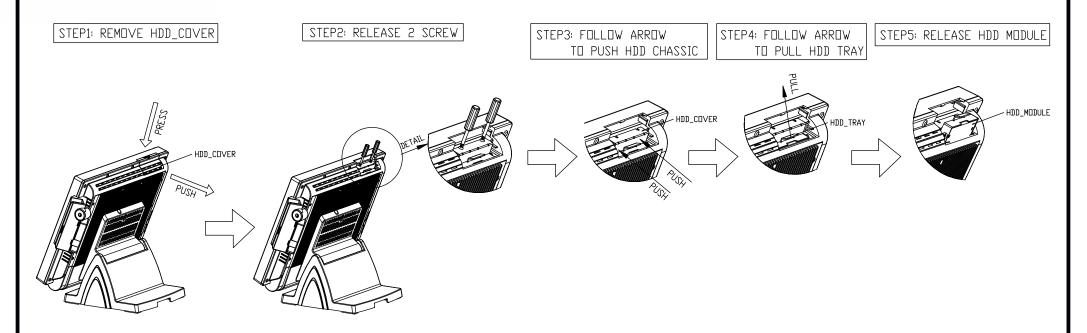


POS-6920

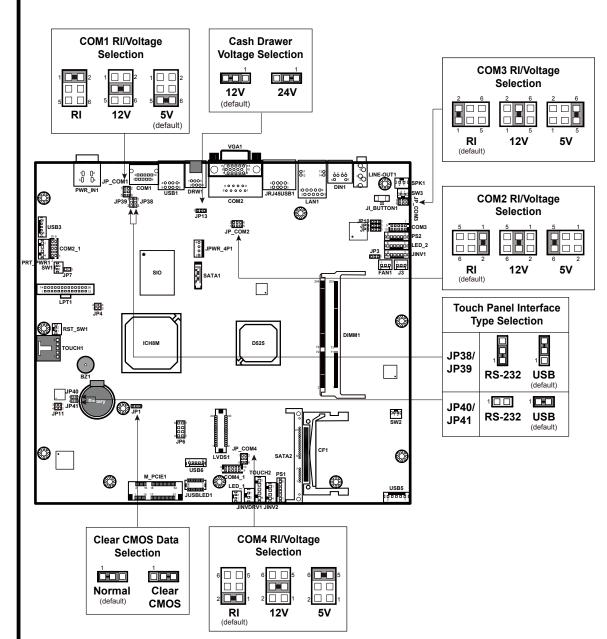
15" Fanless POS Terminal with Intel® Atom® Pineview Platform

Easy Maintenance

HDD Maintenance



Jumper Setting



Safety Precaution

The following messages are safety reminders on how to protect your systems from damages, and extending the life cycle of the system.

1. Check the Line Voltage

Make sure the operating voltage range is between 100V and 240V AC; otherwise, the system could be damaged.

2. Environmental Conditions

- Place your POS-6920 on a sturdy, level surface. Be sure to allow enough space around the system to have easy access needs.
- Avoid installing the system in extremely hot or cold places. Avoid exposure to sunlight for a long period of time or in an airtight
- Also, avoid the system from any heating device or using the POS-6920
- when it has been left outdoors in a cold winter day. Bear in mind that the operating ambient temperature is between 0°C
- and 35°C (32°F~ 95°F). Avoid moving the system rapidly from a hot place to a cold place, and
- vice versa, because condensation may occur inside the system.

 Operate the POS-6920 in strong vibration may cause hard disk failure.
- Do not place the system too close to any radio-active device. Radio-active device may cause signal interference.
- Always shutdown the operating system before turning off the power.

- Avoid placing heavy objects on the top of the system.
- Do not turn the system upside down. This may cause the hard drive to malfunction.
- Do not allow any objects to fall into this product.
- If water or other liquid spills into this product, unplug the power cord immediately.

4. Good Care

- When the outside case gets stained, remove the stains using neutral washing agent with a dry cloth.
- Never use strong agents such as benzene and thinner to clean the surface of the case.
- If heavy stains are present, moisten a cloth with diluted neutral washing
- agent or alcohol and then wipe thoroughly with a dry cloth. If dust is accumulated on the case surface, remove it using a special
- vacuum cleaner for computers. Do not replace the motherboard battery by yourself, or serious damage may occur.