Packing Checklist

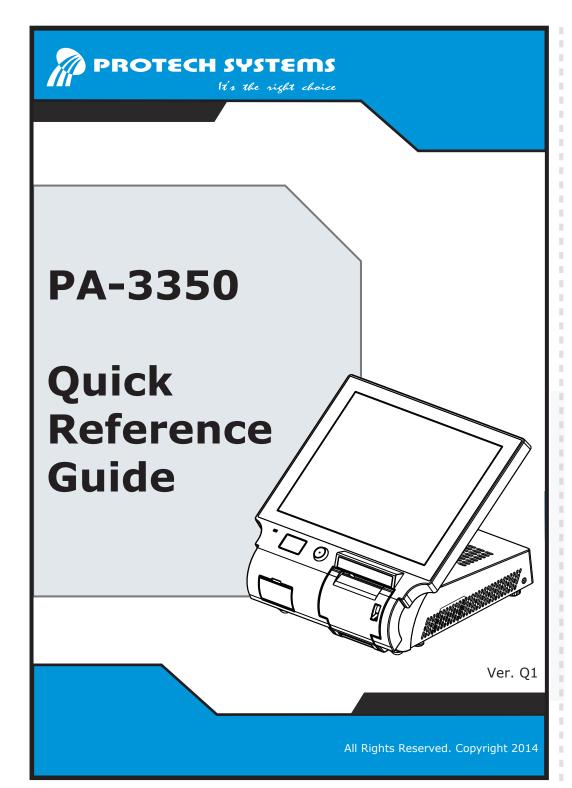
If you discover any item below damaged or lost, please contact your vendor.

☑ PA-3350 x1

☑ This Quick Reference Guide x1

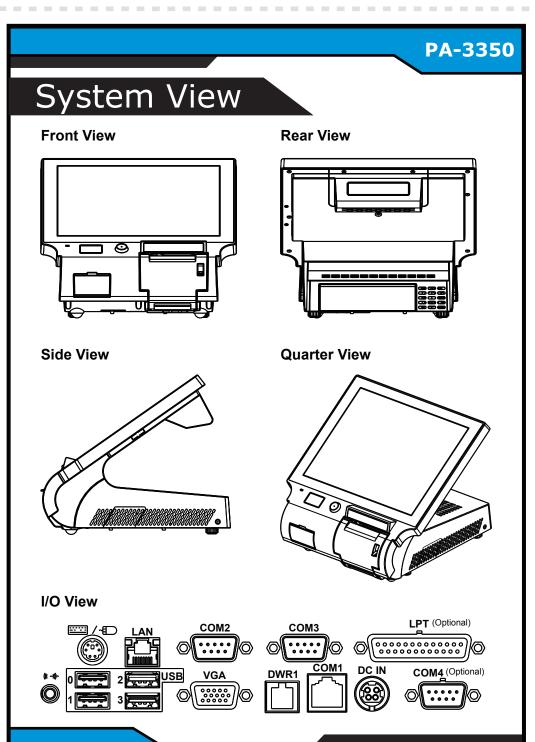
☑ AC Power Adaptor x1

☑ Manual/Driver CD x1



Specifications **System CPU Support** Intel® 2nd Gen.Core™ i3-2120 3.3 GHz, L2 Cache-3MB Intel® Pentium® G850 2.9GHz, L2 Cache-3MB Intel® Celeron® G530 2.4GHz, L2 Cache-2MB Chipset Intel® H61 Memory 1 x DDR3 SO-DIMM slot (up to 4GB) O.S. Support Windows POSReady 7/2009, WES 7/2009 BIOS AMI SPI BIOS Audio 1 x 2W speaker 120~150 Watt DC-in Power Adapter System Weight 7.5 kg Dimension (WxHxD) 369 x 301 x 356 mm Certificate FCC/CE Storage HDD 1 x 2.5" SATA HDD SD/MMC I/O Ports 5 x USB 2.0 (one on the front bezel) **USB** 2 x DB-9 (COM2/3), 1 x RJ45 (COM1), 5V/12V selectable Serial Port PS/2 1 x PS/2 port LAN 1 x RJ45 2 x DB-15 VGA interface **VGA Display** 15" TFT XGA; 30~40° LCD & Tilt Angle Max. Resolution 1024 x 768 250 cd/m² **Brightness** Flat 5-wire analog resistive Touch Screen Projected-capacitive (Optional) **Environment** Operating: 0~35°C; Storage: -20~60°C Operating Temp. Humidity 20 ~ 90%

PA-3350

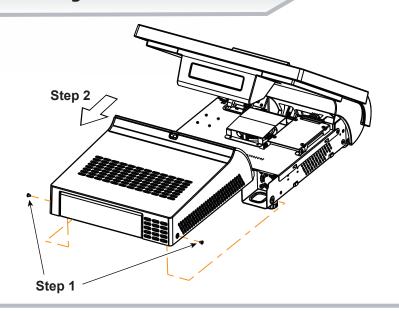


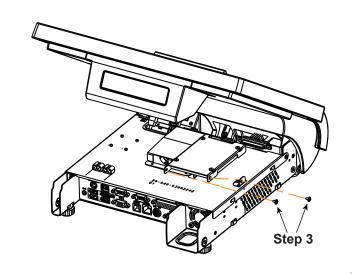


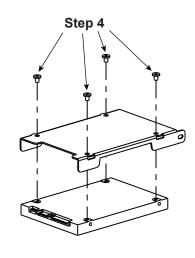
PA-3350

The Highly Integrated 15" POS Terminal

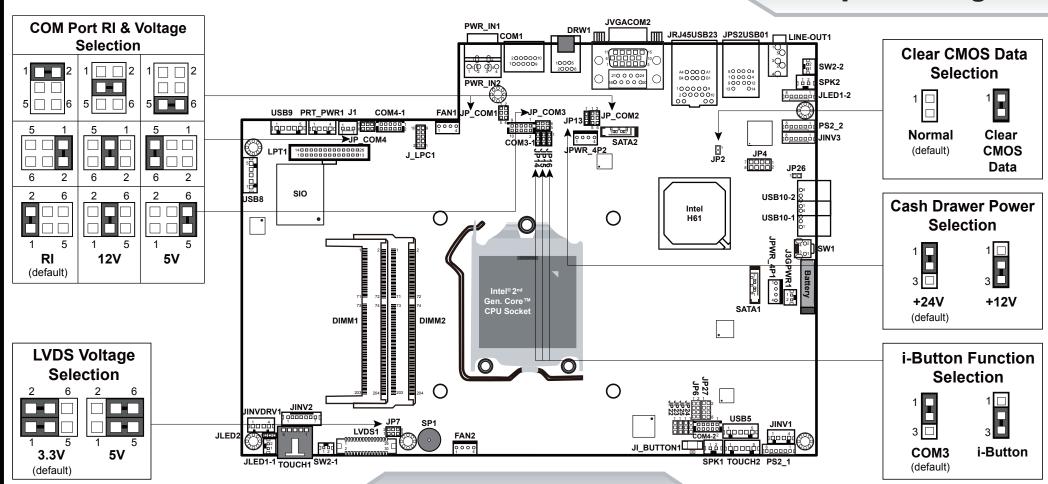
Easy Maintenance







Jumper Setting



Safety Precaution

The following messages are reminders for safety on how to protect your systems from damages and to extend a long life of the system.

1. Check the Cable Voltage

 Make sure the range of operating voltage between AC 100V ~ 240V. Otherwise, the system could be damaged.

2. Environmental Conditions

- Place your PA-3350 on a sturdy, level surface. Be sure to allow enough space to have easy access around the system.
- · Avoid extremely hot or cold place to install the system.
- Avoid exposure to sunlight for a long period of time or in an airtight space.
- Avoid the system from any heating device or using it outdoors in a cold winter day. • Bear in mind that the operating ambient temperature is from 0 ~ 35°C (32 ~ 95°F).
- · Avoid moving the system rapidly from a hot place to a cold place and vice versa because condensation may come from inside of the system.
- Place PA-3350 in strong vibration(s) may cause hard disk failure.
- Don't place the system close to any radio active device in case of signal interference.

- If the system isn't fully in DOS mode, adjust BIOS setting as the instruction:
- Advanced Chipset Feature => Boot display => choose "LFP".
- · Avoid putting heavy objects on top of the system.
- Don't turn the system upside down. This may cause the hard drive to malfunction.

- · Don't allow foreign objects to fall into this product.
- If water or other liquid spills into this product, unplug the power cord immediately.

4. Good Care

- · When the outside of the case is stained, remove the stain with a neutral washing agent with a dry cloth.
- · Never use strong agents such as benzene and thinner to clean the system. If heavy stains are present, moisten a cloth with diluted neutral washing agent or with alcohol and then wipe thoroughly with a dry cloth.
- · If dust has been accumulated on the outside, remove it by using a special made vacuum cleaner
- · Don't contact the surface of capacitive touch before entering your operation system, or capacitive touch may have position problems for electrostatics interface.
- Don't exchange the M/B battery by yourself or serious damage may incur.

CAUTION! Danger of explosion if battery is incorrectly replaced. Replace only with the same or equivalent type recommended by the manufacturer. Dispose of used batteries according to the manufacturer's

WARNING! Some internal parts of the system may have high electrical voltage. And therefore we strongly recommend that qualified engineers can open and disassemble the system. The LCD and Touchscreen are easily breakable, please handle them with extra care.